Extract from our online catalogue:

nano ultrasonic sensors

Current to: 2021-12-16



nano – what's in a name? At just 55 mm long, including plug, the nano is the shortest M12 ultrasonic sensor on the market.

HIGHLIGHTS

- > Ultrasonic sensor in the M12 threaded sleeve
- > The total length including plug is only 55 mm
- > Improved temperature compensation > adjustment to working conditions within 45 seconds
- > UL Listed to Canadian and US safety standards

BASICS

- > 1 switching output in pnp or npn variant
- Analogue output 4-20 mA or 0-10 V
- 2 detection ranges with a measurement range of 20 mm to 350 mm
- > microsonic Teach-in on pin 2
- > 0.069 mm resolution
- ➤ Operating voltage 10-30 V ➤ for use with various voltage networks

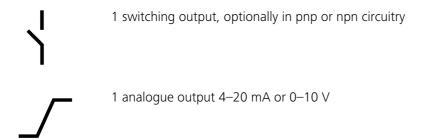
Description

With a housing length of only 55 mm

nano sensors with switching outputs are the smallest ultrasonic sensors inside the M12 threaded sleeve on the market. Analogue sensors are 60 mm long. nano has a 4-pole M12 circular plug and are taught via pin 2.

For the nano sensor family

there are 4 output stages and 2 measuring ranges available:



The temperature compensation

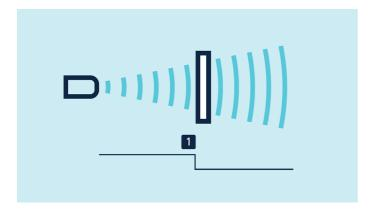
of the sensors profits from a significant improvement. The sensors reach their operating point only 45 seconds after activation of the operating voltage. We now compensate for the influence of self-heating and installation conditions. This brings improved precision shortly after activation of the supply voltage and in running operation.

The nano sensors with switched output have three operating modes:

- > Single switching point
- > Two-way reflective barrier
- > Window mode

Teach-in of a single switching point

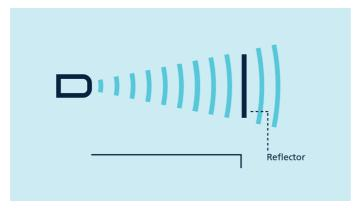
- > Place object (1) to be detected at the desired distance
- > Apply +U_B to pin 2 for about 3 seconds
- ightarrow Then apply +U_B to pin 2 again for about 1 second



Teach-in of a two-way reflective barrier

with a fixed mounted reflector.

- > Apply +U_B to pin 2 for about 3 seconds
- > Then apply +U_B to pin 2 again for about 10 second



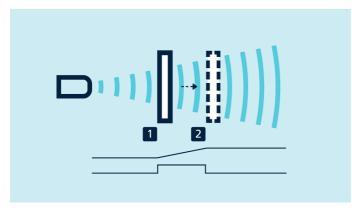
Teach-in of a two-way reflective barrier

To set a window with two switching points

- > Place object to the sensor-close window limit (1)
- ightarrow Apply $+U_B$ to pin 2 for about 3 seconds until both LEDs flash
- > Then move the object to the sensor-distant window limit (2)
- > Then apply +U_B to pin 2 again for about 1 second until LED2 extinguishes

For setting an analogue output

- > initially position the object to be detected on the sensor-close window limit (1)
- > Apply +U_B to pin 2 for about 3 seconds until both LEDs flash
- > Move the object to the sensor-distant window limit (2)
- > Then apply +U_B to pin 2 again for about 1 second



Teach-in of an analogue characteristic or of a window with two switching points

NCC/NOC

and rising/falling analoge characteristic can also be set via pin 2.

One green and one yellow LED

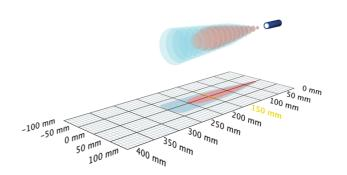
indicate the state of the output and support microsonic Teach-in.

nano-15/CD

scale drawing

17 width A/F-M12x1-15 30.1 55.1

detection zone





1 x pnp



measuring range	20 - 250 mm
design	cylindrical M12
operating mode	proximity switch/reflective mode reflective barrier window mode
particularities	narrow sound field UL Listed

ultrasonic-specific

means of measurement	echo propagation time measurement
transducer frequency	380 kHz
blind zone	20 mm
operating range	150 mm
maximum range	250 mm
reproducibility	± 0.15 %
accuracy	± 1 % (temperature drift internally compensated)

operating voltage U _B	10 - 30 V d.c., reverse polarity protection
voltage ripple	± 10 %
no-load current consumption	≤ 25 mA
type of connection	4-pin M12 initiator plug

nano-15/CD

outputs	
output 1	switching output pnp: $I_{max} = 200 \text{ mA } (U_B-2V)$ NOC/NCC adjustable, short-circuit-proof
switching hysteresis	2.0 mm
switching frequency	31 Hz

response time 24 ms

delay prior to availability < 300 ms

inputs

input 1	Teach-in input

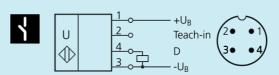
housing

material	brass sleeve, nickel-plated, plastic parts, PBT
ultrasonic transducer	polyurethane foam, epoxy resin with glass contents
class of protection to EN 60529	IP 67
operating temperature	-25°C to +70°C
storage temperature	-40°C to +85°C
weight	15 g

technical features/characteristics

scope for settings	Teach-in Teach-in via com input on pin 2
indicators	1 x LED green: working, 1 x LED yellow: switch status
particularities	narrow sound field UL Listed

pin assignment



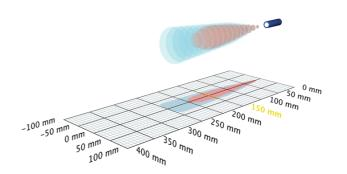
order no. nano-15/CD

nano-15/CE

scale drawing

17 width A/F-M12x1-15 30.1 55.1

detection zone





1 x npn



measuring range	20 - 250 mm
design	cylindrical M12
operating mode	proximity switch/reflective mode reflective barrier window mode
particularities	narrow sound field UL Listed

ultrasonic-specific

means of measurement	echo propagation time measurement
transducer frequency	380 kHz
blind zone	20 mm
operating range	150 mm
maximum range	250 mm
reproducibility	± 0.15 %
accuracy	± 1 % (temperature drift internally compensated)

operating voltage U _B	10 - 30 V d.c., reverse polarity protection
voltage ripple	± 10 %
no-load current consumption	≤ 25 mA
type of connection	4-pin M12 initiator plug

nano-15/CE

output 1 switching output npn: Imax = 200 mA (-UB+2V) NOC/NCC adjustable, short-circuit-proof switching hysteresis 2.0 mm switching frequency 31 Hz response time 24 ms delay prior to availability < 300 ms	outputs	
switching frequency 31 Hz response time 24 ms	output 1	npn: $I_{max} = 200 \text{ mA (-U}_B+2V)$
response time 24 ms	switching hysteresis	2.0 mm
	switching frequency	31 Hz
delay prior to availability < 300 ms	response time	24 ms
	delay prior to availability	< 300 ms

inputs

input 1	Teach-in input	
IIIPUL I		

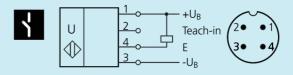
housing

material	brass sleeve, nickel-plated, plastic parts, PBT
ultrasonic transducer	polyurethane foam, epoxy resin with glass contents
class of protection to EN 60529	IP 67
operating temperature	-25°C to +70°C
storage temperature	-40°C to +85°C
weight	15 g

technical features/characteristics

scope for settings	Teach-in Teach-in via com input on pin 2
indicators	1 x LED green: working, 1 x LED yellow: switch status
particularities	narrow sound field UL Listed

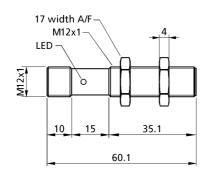
pin assignment



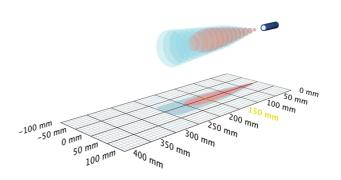
order no. nano-15/CE

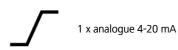
nano-15/CI

scale drawing



detection zone







measuring range	20 - 250 mm
design	cylindrical M12
operating mode	analogue distance measurements
particularities	narrow sound field UL Listed

ultrasonic-specific

echo propagation time measurement
380 kHz
20 mm
150 mm
250 mm
± 0.15 %
± 1 % (temperature drift internally compensated)

operating voltage U _B	10 - 30 V d.c., reverse polarity protection
voltage ripple	± 10 %
no-load current consumption	≤ 30 mA
type of connection	4-pin M12 initiator plug

nano-15/CI

outputs

outputs	
output 1	analogue output current: 4-20 mA switchable rising/falling
response time	24 ms
delay prior to availability	< 300 ms

inputs

input i reach-in input	input 1	Teach-in input	
------------------------	---------	----------------	--

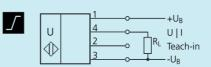
housing

material	brass sleeve, nickel-plated, plastic parts, PBT
ultrasonic transducer	polyurethane foam, epoxy resin with glass contents
class of protection to EN 60529	IP 67
operating temperature	-25°C to +70°C
storage temperature	-40°C to +85°C
weight	15 g

technical features/characteristics

scope for settings	Teach-in Teach-in via com input on pin 2
indicators	1 x LED green: working, 1 x LED yellow: object in the window
particularities	narrow sound field UL Listed

pin assignment





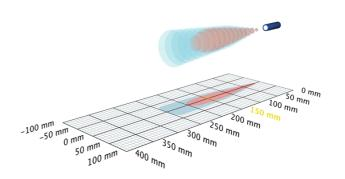
order no. nano-15/CI

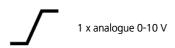
nano-15/CU

scale drawing

17 width A/F-M12x1 LED 15 35.1 60.1

detection zone







measuring range	20 - 250 mm
design	cylindrical M12
operating mode	analogue distance measurements
particularities	narrow sound field UL Listed

ultrasonic-specific

echo propagation time measurement
380 kHz
20 mm
150 mm
250 mm
± 0.15 %
± 1 % (temperature drift internally compensated)

operating voltage U _B	15 V bis 30 V DC, verpolfest
voltage ripple	± 10 %
no-load current consumption	≤ 30 mA
type of connection	4-pin M12 initiator plug

nano-15/CU

outputs	
output 1	analogue output voltage: 0-10 V (at $U_B \ge 15$ V), short-circuit-proof switchable rising/falling
response time	24 ms
delay prior to availability	< 300 ms

inputs

input 1 Teach-in input

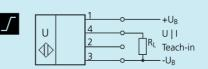
housing

material	brass sleeve, nickel-plated, plastic parts, PBT
ultrasonic transducer	polyurethane foam, epoxy resin with glass contents
class of protection to EN 60529	IP 67
operating temperature	-25°C to +70°C
storage temperature	-40°C to +85°C
weight	15 g

technical features/characteristics

scope for settings	Teach-in Teach-in via com input on pin 2
indicators	1 x LED green: working, 1 x LED yellow: object in the window
particularities	narrow sound field UL Listed

pin assignment





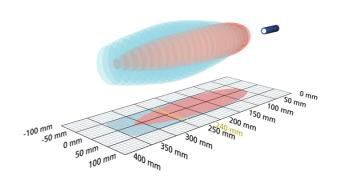
order no. nano-15/CU

nano-24/CD

scale drawing

17 width A/F-M12x1-15 30.1 55.1

detection zone





1 x pnp



measuring range	40 - 350 mm
design	cylindrical M12
operating mode	proximity switch/reflective mode reflective barrier window mode
particularities	narrow sound field UI Listed

ultrasonic-specific

means of measurement	echo propagation time measurement
transducer frequency	500 kHz
blind zone	40 mm
operating range	250 mm
maximum range	350 mm
reproducibility	± 0.15 %
accuracy	± 1 % (temperature drift internally compensated)

operating voltage U _B	10 - 30 V d.c., reverse polarity protection
voltage ripple	± 10 %
no-load current consumption	≤ 35 mA
type of connection	4-pin M12 initiator plug

nano-24/CD

\sim		t	n	11	t c
v	u	u	v	u	LO

output 1	switching output pnp: $I_{max} = 200 \text{ mA } (U_B-2V)$ NOC/NCC adjustable, short-circuit-proof
switching hysteresis	3 mm
switching frequency	25 Hz
response time	30 ms
delay prior to availability	< 300 ms

inputs

input 1 Teach-in input

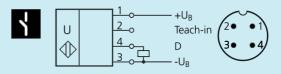
housing

material	brass sleeve, nickel-plated, plastic parts, PBT
ultrasonic transducer	polyurethane foam, epoxy resin with glass contents
class of protection to EN 60529	IP 67
operating temperature	-25°C to +70°C
storage temperature	-40°C to +85°C
weight	15 g

technical features/characteristics

scope for settings	Teach-in Teach-in via com input on pin 2
indicators	1 x LED green: working, 1 x LED yellow: switch status
particularities	narrow sound field UL Listed

pin assignment



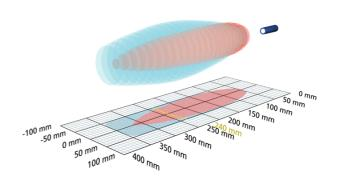
order no. nano-24/CD

nano-24/CE

scale drawing

17 width A/F-M12x1-15 30.1 55.1

detection zone





1 x npn



measuring range	40 - 350 mm
design	cylindrical M12
operating mode	proximity switch/reflective mode reflective barrier window mode
particularities	narrow sound field

ultrasonic-specific

means of measurement	echo propagation time measurement
transducer frequency	500 kHz
blind zone	40 mm
operating range	250 mm
maximum range	350 mm
reproducibility	± 0.15 %
accuracy	± 1 % (temperature drift internally compensated)

operating voltage U_{B}	10 - 30 V d.c., reverse polarity protection
voltage ripple	± 10 %
no-load current consumption	≤ 35 mA
type of connection	4-pin M12 initiator plug

nano-24/CE

outputs	
output 1	switching output $ npn: I_{max} = 200 \text{ mA (-U}_{B} + 2V) $ NOC/NCC adjustable, short-circuit-proof
switching hysteresis	3 mm
switching frequency	25 Hz
response time	30 ms
delay prior to availability	< 300 ms

inputs

|--|

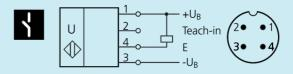
housing

material	brass sleeve, nickel-plated, plastic parts, PBT
ultrasonic transducer	polyurethane foam, epoxy resin with glass contents
class of protection to EN 60529	IP 67
operating temperature	-25°C to +70°C
storage temperature	-40°C to +85°C
weight	15 g

technical features/characteristics

scope for settings	Teach-in Teach-in via com input on pin 2
indicators	1 x LED green: working, 1 x LED yellow: switch status
particularities	narrow sound field UL Listed

pin assignment



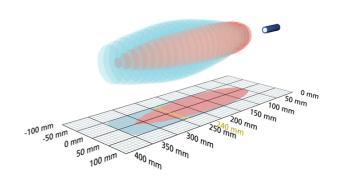
order no. nano-24/CE

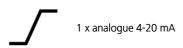
nano-24/CI

scale drawing

17 width A/F-M12x1 LED 15 35.1 60.1

detection zone







measuring range	40 - 350 mm
design	cylindrical M12
operating mode	analogue distance measurements
particularities	narrow sound field UL Listed

ultrasonic-specific

echo propagation time measurement
500 kHz
40 mm
240 mm
350 mm
± 0.15 %
± 1 % (temperature drift internally compensated)

operating voltage U _B	10 - 30 V d.c., reverse polarity protection
voltage ripple	± 10 %
no-load current consumption	≤ 40 mA
type of connection	4-pin M12 initiator plug

nano-24/CI

outputs	
output 1	analogue output current: 4-20 mA switchable rising/falling
response time	30 ms
delay prior to availability	< 300 ms

inputs

input 1	Teach-in input

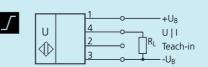
housing

material	brass sleeve, nickel-plated, plastic parts, PBT
ultrasonic transducer	polyurethane foam, epoxy resin with glass contents
class of protection to EN 60529	IP 67
operating temperature	-25°C to +70°C
storage temperature	-40°C to +85°C
weight	15 g

technical features/characteristics

scope for settings	Teach-in Teach-in via com input on pin 2
indicators	1 x LED green: working, 1 x LED yellow: object in the window
particularities	narrow sound field UL Listed

pin assignment





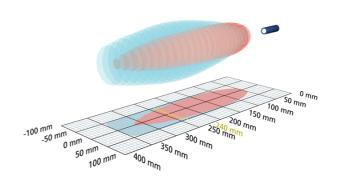
order no. nano-24/CI

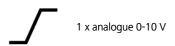
nano-24/CU

scale drawing

17 width A/F-M12x1 LED 15 35.1 60.1

detection zone







measuring range	40 - 350 mm
design	cylindrical M12
operating mode	analogue distance measurements
particularities	narrow sound field UL Listed

ultrasonic-specific

means of measurement	echo propagation time measurement
transducer frequency	500 kHz
blind zone	40 mm
operating range	240 mm
maximum range	350 mm
reproducibility	± 0.15 %
accuracy	± 1 % (temperature drift internally compensated)

operating voltage U _B	15 V bis 30 V DC, verpolfest
voltage ripple	± 10 %
no-load current consumption	≤ 40 mA
type of connection	4-pin M12 initiator plug

nano-24/CU

outputs	
output 1	analogue output voltage: 0-10 V (at $U_B \ge 15$ V), short-circuit-proof switchable rising/falling
response time	30 ms
delay prior to availability	< 300 ms

inputs

input 1 Teach-in input

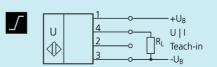
housing

material	brass sleeve, nickel-plated, plastic parts, PBT
ultrasonic transducer	polyurethane foam, epoxy resin with glass contents
class of protection to EN 60529	IP 67
operating temperature	-25°C to +70°C
storage temperature	-40°C to +85°C
weight	15 g

technical features/characteristics

scope for settings	Teach-in Teach-in via com input on pin 2
indicators	1 x LED green: working, 1 x LED yellow: object in the window
particularities	narrow sound field UL Listed

pin assignment





order no. nano-24/CU